The US-Preexposure Effect in Lithium-Induced Flavor-Aversion Conditioning Is a Consequence of Blocking by Injection Cues

Isabel de Brugada University of Granada Geoffrey Hall and Michelle Symonds University of York

In 2 experiments, rats received flavor-aversion conditioning in which the unconditioned stimulus (US) was an orally consumed solution of lithium chloride (LiCl). The resulting aversion was not attenuated by giving preexposure to injections of LiCl, although such preexposure did attenuate aversions established using injected LiCl as the US (Experiment 1). This outcome suggests that blocking by injection-related cues is responsible for the US-preexposure effect observed in this situation. Experiment 2 confirmed this interpretation by showing that presenting such cues (by giving an injection of saline) at the time that the LiCl was drunk resulted in an attenuation of conditioning in animals preexposed to injections of LiCl. The US-preexposure effect obtained in these experiments can be explained solely in terms of blocking by injection cues, although other mechanisms may contribute to the effect seen in other flavor-aversion paradigms.

For some conditioning procedures, the development of conditioned responding is retarded in animals that have been given prior exposure to the event to be used as the unconditioned stimulus (US). This effect (known as the US-preexposure effect) is well established for the training procedure used in the experiments to be reported here—flavor-aversion conditioning with lithium-induced nausea as the US (for reviews, see Randich & LoLordo, 1979; Riley & Simpson, 2001). Two possible mechanisms have been proposed, but neither is wholly satisfactory as an explanation for the effect that is observed in the flavor-conditioning paradigm.

One possibility is that the US-preexposure effect is a consequence of habituation. But although there is evidence to suggest that this process may be important for other USs (see General Discussion), direct study of the unconditioned responses (URs) elicited by the injection of lithium chloride (LiCl) provide no evidence of the occurrence of habituation in this case. Thus, Batson (1983) found no reduction in the ability of LiCl to evoke a lowered activity level and a hypothermic response over the course of a series of injections. Similarly, Brugada, González, and Cándido (2003a) found that the enhancement of neophobia produced by an injection of LiCl (Domjan, 1977) was not diminished in rats given preexposure to this treatment. Both of these studies, however, were able to demonstrate a marked retardation of subsequent conditioning in the animals that had been given preexposure. We can maintain the view that the US-preexposure effect is a consequence of habituation only if it is supposed that those properties of LiCl that allow it to function as a reinforcer might undergo habituation when the URs studied by Batson and by Brugada et al. (2003a) do not (see Braveman & Jarvis, 1978).

The second possible interpretation is that US preexposure allows the formation of an association between the US and the context; if the same contextual cues are present during the formal conditioning phase of the procedure, they might then act to block acquisition of the strength by the experimenter's conditioned stimulus (CS). This proposal also has problems, if the critical cues are taken to be those that define the physical context (i.e., the cage) in which preexposure is given. It is well established that a perfectly robust US-preexposure effect can be obtained when all of the experimental procedures (initial exposure to the effects of lithium injections and subsequent flavor-aversion conditioning) are carried out in the animal's home cage (e.g., Brugada, González, & Cándido, 2003b). In these circumstances, the contextual cues will have undergone extensive latent inhibition training, making it implausible to assume that they could acquire sufficient associative strength during the preexposure phase to block acquisition of strength by the flavor in the conditioning phase. A second issue arises from the fact that the magnitude of the conditioned response (CR) controlled by the conditioned flavor is tested in the same context as that used for training, that is, in the presence of the putative blocking cues. In the standard blocking paradigm (Kamin, 1969), the failure of the blocked cue to control a strong CR is evident only when that cue is tested in isolation-the compound of the blocked cue and blocking cue is fully capable of evoking the CR. On the face of things, therefore, there is no reason to expect that the flavor CS will evoke only a weak CR when it is experienced in the presence of the pretrained contextual cues. To explain the US-preexposure effect in these terms requires us to adopt the

Isabel de Brugada, Faculty of Psychology, University of Granada, Granada, Spain; Geoffrey Hall and Michelle Symonds, Department of Psychology, University of York, York, United Kingdom.

This work was supported by La Dirección General de Investigación Científico y Técnica Project PB98-1362 and by grants from the Wellcome Trust, the Junta de Andalucía, and Plan Proprio de la Universidad de Granada. We thank Juan Pinilla for experimental assistance.

Correspondence concerning this article should be addressed to Isabel de Brugada, Faculty of Psychology, University of Granada, Campus de Cartuja, 18071 Granada, Spain, or to Geoffrey Hall, Department of Psychology, University of York, York YO10 5DD, United Kingdom. E-mail: dbrugada@ugr.es or g.hall@psych.york.ac.uk

unsupported assumption that the associative strength acquired by the contextual cues is capable of blocking acquisition of strength by the flavor CS but not of summating with that strength when it comes to performance of the CR.

An alternative version of the blocking interpretation of the US-preexposure effect (first proposed by Rudy, Iwens, & Best, 1977) lays emphasis on the role of the handling and other cues that are associated with the administration of an intraperitoneal injection. Although the cues that constitute the environmental context of preexposure may have suffered latent inhibition, these injectionrelated cues are novel and uniquely predict the nausea that follows the injection. It is to be expected, therefore, that these cues would readily acquire associative strength. Because they are present on the conditioning trials with the flavor CS, they could act to block acquisition by that CS, and because they are absent on the test trial (when consumption of the conditioned flavor is measured), there is no reason to think that they ought to obscure the true level of aversion governed by that flavor. This interpretation receives support from the observation that procedures designed to restrict the acquisition of associative strength by injection cues can attenuate the US-preexposure effect. Thus, Willner (1978) found that rats given saline injections intermixed with the LiCl injections during preexposure showed a reduced US-preexposure effect (but see also Braveman, 1978). Further, Brugada and Aguado (2000; see also Brugada et al., 2003b) have demonstrated an attenuation of the effect in rats given a series of saline injections between the US preexposure phase and the conditioning phase. In this case, the saline injections will allow extinction of the association of these cues with nausea and thus reduce their ability to produce blocking.

The role of injection cues has also been assessed by changing the route by which the US is administered from the preexposure to the conditioning phase. Domjan and Best (1980) gave rats preexposure to LiCl administered by intraperitoneal injection, but in the conditioning phase they gave the LiCl US by infusion through an intraperitoneal cannula. For these animals, the effect was found to be attenuated (compared with animals for whom the US was also given by injection). This result supports the view that injection cues play a role. That the effect was not entirely abolished may mean either that some other process contributes to the effect or that the cues associated with the infusion were sufficiently similar to those associated with injection that generalization between them allowed some degree of blocking to occur. What is needed is a procedure in which the LiCl used as the US can be administered in the complete absence of cues like those associated with the injections given during preexposure. The experiments to be reported here explore a technique that makes this possible.

If thirsty rats are given access to a solution of LiCl, they will drink it once; thereafter they will refuse it (and will also refuse other salty solutions, such as a solution of NaCl). Loy and Hall (2002) investigated this effect and demonstrated it to be a consequence of associative learning in which the nausea induced by consuming the LiCl solution establishes an aversion to its salty taste. (The effect was exactly comparable in magnitude with the aversion produced by giving an intraperitioneal injection of an equivalent quantity of LiCl to rats that had just consumed a saline solution.) This phenomenon makes it possible to investigate the effects of preexposure to lithium (administered by injection) on the aversion produced by drinking a lithium solution (i.e., in the complete absence of handling and other injection-related cues). If blocking by injection cues is the sole source of the US-preexposure effect in this situation, then the aversion to saline produced by drinking LiCl should be as strong as that obtained in animals given no preexposure.

Experiments 1a and 1b

The design of Experiment 1a is summarized at the top of Table 1. In the preexposure phase, rats in the LI-LO (LI: lithium by injection and LO: lithium taken orally) group received three intraperitoneal injections of LiCl, the exact procedures being those that

Table 1

Group	Preexposure	Cond 1	UR test	CR Test 1	Cond 2	CR Test
		E	xperiment 1a			
LI-LO	3 LiCl inj	Drink LiCl	HCl	Sal	Suc-LiCl inj	Suc
SI-LO	3 Sal inj	Drink LiCl	HCl	Sal	Suc-LiCl inj	Suc
SI-SO	3 Sal inj	Drink sal	HCl	Sal	Suc-LiCl inj	Suc
		E	xperiment 1b			
LI-LO	3 LiCl inj	Drink A-drink Li		А	B-LiCl inj	В
SI-LO	3 Sal inj	Drink A-drink Li		А	B-LiCl inj	В
SI-SO	3 Sal inj	Drink A-drink sal		А	B-LiCl inj	В
		E	Experiment 2			
LI-LO	3 LiCl inj	Drink A-drink LiCl		А		
LI-SI/LO	3 LiCl inj	Drink A-(sal inj)-drink LiCl		А		
SI-SI/LO	3 Sal inj	Drink A-(sal inj)-drink LiCl		А		

Note. In Experiment 1b, A and B were solutions of vinegar and saccharin (counterbalanced). In Experiment 2, A was saccharin. L = lithium; S = saline; I = injected; O = oral administration; Cond = conditioning trial; UR = unconditioned response; CR = conditioned response; LiCl = lithium chloride; inj = injection; HCl = hydrochloric acid; sal = saline; suc = sucrose.

we have previously shown (Brugada et al., 2003a, 2003b) to produce a robust US-preexposure effect in orthodox flavoraversion conditioning. In this experiment, however, no injection was given on the conditioning trial; rather, the rats were allowed to drink a small quantity of a solution of LiCl. CR Test 1 (see Table 1) assessed the extent to which this treatment established an aversion to the salty taste of a solution of NaCl (saline). Comparison was made with two control groups. The SI-LO (SI: saline by injection) group received the same conditioning and test procedures but no preexposure to LiCl, receiving instead three injections of isotonic saline in the preexposure phase. The SI-SO (SO: saline taken orally) group also received injections of saline during preexposure but drank NaCl rather than LiCl in the next phase. On the basis of the results of Loy and Hall (2002), subjects in the SI-LO group can be expected to show an aversion to the NaCl solution on test and thus drink less than subjects in the SI-SO group. Subjects in the LI-LO group might also be expected to show an aversion; the question of interest was the extent to which their preexposure treatment might attenuate this aversion.

In addition to testing the effect of preexposure to LiCl (by injection) on the aversion established by drinking LiCl, we also attempted to assess the effect of such preexposure on the magnitude of the UR evoked by lithium consumption. As we have already noted, an immediate effect of the injection of LiCl is enhanced neophobia. Pilot work established that consumption of LiCl evokes the same response-when given access to a novelflavored solution, rats that had just consumed a small amount of LiCl were found to be less likely to drink the novel solution than rats that had just drunk an equivalent amount of NaCl. Accordingly, immediately after the conditioning trial (Conditioning trial 1 in Table 1), all animals were given access to a novel sour solution (of weak hydrochloric acid, HCl). We expected that the LI-LO and SI-LO groups, having just drunk LiCl, would drink less HCl than rats in the SI-SO group; but if preexposure to injections of LiCl reduces the magnitude of the neophobic UR, we might expect to find that the suppression of consumption would be less marked in the LI-LO group than in the SI-SO group.

Finally, to confirm the effectiveness of our preexposure procedure as a means of producing the orthodox US-preexposure effect, we administered conditioning to all subjects in which a consumption of a novel sucrose solution was followed by an intraperitoneal injection of LiCl. We anticipated that this procedure would establish less of an aversion in the preexposed group (LI-LO group) than in the control groups. It may be noted that this comparison of the two ways of administering the US is confounded with a difference in the CS to which the aversion is acquired—making use of the fact that drinking lithium will establish an aversion to its salty taste made it necessary to use saline as the test flavor in assessing the aversion established by this procedure (and to use another flavor to assess the effects of the injected US). In Experiment 1b, we attempted to eliminate this problem by counterbalancing the flavors used as the CS in the two cases. Loy and Hall (2002) have shown that rats that drink a solution of LiCl presented in compound with another flavor (sucrose, in their experiments) will develop an aversion to the other flavor. We made use of this technique in the present experiment. In the first conditioning phase, the animals received Flavor A (see the central panel of Table 1) prior to drinking LiCl; in the second, they received Flavor B prior to an injection of LiCl. The substances used as A and B were counterbalanced. In other respects, the design of the experiment was the same as that of Experiment 1a. If we find a US-preexposure effect with Flavor B but not with Flavor A, we may conclude that the presence or absence of the effect depends on the route by which the LiCl was administered, not on the nature of the flavor used as the CS.

Method

Subjects and apparatus. The subjects in Experiment 1a were 24 experimentally naive male hooded Lister rats, approximately 3 months old at the start of the experiment. They were housed in individual home cages with continuous access to food. Access to water was restricted as described below. These cages were made of opaque white plastic and measured 35 $\mathrm{cm} \times 22 \mathrm{~cm} \times 19 \mathrm{~cm}$. They had a roof of wire mesh that held food and (when available) a water bottle; a layer of wood shavings covered the floor. The cages were kept in a colony room that was lit from 8:00 a.m. to 8:00 p.m. each day. All experimental treatments were given in these cages during the light period of the illumination cycle. The subjects for Experiment 1b were 24 female Wistar rats with a mean weight at the start of the experiment of 204 g. They had previously served in a study of avoidance learning but were naive to the stimuli and procedures used in the present experiment. They were housed in individual home cages that measured 50 cm long \times 26 cm wide \times 14.5 cm high. Other details of housing and maintenance were the same as described for Experiment 1a.

Fluids were administered at room temperature in 50-ml plastic centrifuge tubes fitted with stainless steel ball-bearing tipped spouts. Fluid consumption was measured by weighing the tubes before and after presentation. The fluids used were solutions of LiCl (0.15 mol), NaCl (0.15 mol), sucrose (5% wt/vol), HCl (0.01 mol). In addition, a 0.1% (wt/vol) solution of sodium saccharin, and a 2% (wt/vol) solution of a locally obtained cider vinegar were used in Experiment 1b. For half of the animals in each of the experimental groups of that experiment (see Table 1), vinegar served as Flavor A and saccharin as Flavor B; for the remaining animals, the arrangement was reversed.

Procedure. A schedule of water deprivation was initiated by removing the standard water bottles overnight. On each of the next 3 days, water was made available at noon for a period of 30 min. Throughout the rest of the experiment, either water or a flavored solution was presented at this time; water was also made available for 30 min from 5:00 p.m. each day.

On the first day of the preexposure phase (see Table 1), rats in the LI-LO groups received an intraperitoneal injection of 4 ml of LiCl at 11:00 a.m.; subjects in the control groups received an injection of 4 ml of saline at this time. The next day was a recovery day on which the rats were allowed access to water at the standard times, noon and 5:00 p.m. This 2-day cycle was repeated three times. On the day after the final recovery day (Conditioning trial 1 in Table 1), the LI-LO and SI-LO groups of Experiment 1a were given access to 4 ml of the LiCl solution for 5 min at noon; the SI-SO group received access to 4 ml of saline at this time. This was followed after 10 min by the neophobia test (the UR test in the table) in which all subjects were given access to 30 ml of HCl for 30 min. After a recovery day, the aversion to saline was tested by giving the animals a 30-min presentation of the NaCl solution (CR Test 1). On the next day, they were given a further test with HCl, being given access to 30 ml of the solution for 30 min at noon. On the following day, all animals received a conditioning trial (Conditioning trial 2) on which they were given 10 ml of the sucrose solution for 30 min followed immediately by an injection of 4 ml of LiCl. A further recovery day was followed by 2 test days (CR Test 2) on each of which the animals were given free access to the sucrose solution for 30 min.

For rats in Experiment 1b, the first conditioning session consisted of access to 5 ml of Flavor A for 5 min followed immediately by access for a further 5 min to a bottle containing 4 ml of LiCl for the subjects in the LI-LO and SI-LO groups or 4 ml of NaCl for the subjects in the SI-SO

group. After a recovery day, the aversion established to Flavor A was tested in all animals by giving them free access to this solution for a period of 30 min (CR Test 1 in Table 1). The second conditioning trial occurred on the next day. This consisted of giving all animals access to 10 ml of Flavor B for 30 min, followed by an intraperitonal injection of 4 ml of LiCl. After a further recovery day, all then received 2 test days (CR Test 2) on each of which they were given free access to Flavor B for 30 min.

Results and Discussion

Experiment 1a. No data were recorded during the preexposure phase. As we anticipated, on the basis of the results of Loy and Hall (2002), the rats (in the LI-LO and SI-LO groups) given access to the LiCl solution in Conditioning trial 1 drank it as readily as those (in the SI-SO group) given saline. Group mean scores were 3.8 ml and 4.0 ml for the LI-LO and SI-LO groups and 3.9 ml for the SI-SO group. An analysis of variance (ANOVA) conducted on these scores showed there to be no significant difference among the groups, F(2, 21) = 1.02 (here and elsewhere a significance level of p < .05 was adopted). But when they were then given access to the HCl solution, those animals that had just drunk LiCl showed a reduced level of consumption compared with the animals that had just drunk saline. On this test, the SI-SO group drank 12.5 ml, whereas the LI-LO group drank 7.3 ml and the SI-LO group drank 6.2 ml. An ANOVA showed there to be a significant difference among the groups, F(2, 21) = 18.38. Pairwise comparisons using Tukey's test showed that the SI-SO group differed significantly from each of the other groups, which did not themselves differ. To the extent that suppression of consumption on this test provides a measure of the effectiveness of LiCl ingestion in producing nausea, we may conclude that the preexposure to (injections of) LiCl does not result in any loss of effectiveness-the suppression shown by the LI-LO group was just as marked as that shown by subjects in the SI-LO group who experienced the effects of LiCl for the first time on this trial. The results of the second test with HCl, administered 2 days after the first, confirmed that the suppression shown by the LO groups was indeed an immediate response to the ingestion of LiCl. On this trial, all of the groups drank the HCl solution equally readily. The mean scores were 11.0 ml for the LI-LO group, 10.6 ml for the SI-LO group, and 9.2 ml for the SI-SO group. These scores did not differ significantly, F(2, 21) = 3.02.

The results for the saline consumption test are presented in the left-hand panel of Figure 1. The SI-SO group drank saline readily, but by comparison, consumption was suppressed in the other groups. An ANOVA showed there to be a significant difference among the groups, F(2, 21) = 19.77. Pairwise comparisons using Tukey's test showed that the SI-SO group differed significantly from each of the other groups; there was no significant difference between the LI-LO and SI-LO groups. The low level of consumption shown by these groups reflects the acquisition of an aversion to the flavor of salty solutions produced by their having consumed LiCl. The critical finding for our present concern is that magnitude of the aversion was the same in the two groups. Preexposure to (injections of) LiCl did not attenuate the aversion shown by the LI-LO group; by this measure, therefore, there was no sign of the US-preexposure effect.

The right-hand panel of Figure 1 shows the results of the two test trials with the sucrose solution given after the animals had received a conditioning trial (reinforced by an injection of LiCl) with sucrose as the CS. All groups drank somewhat less on Trial 1 than on Trial 2, consistent with their having formed an aversion to sucrose that extinguished as a result of the first test. But on both tests, more clearly on the first, the LI-LO group drank more (i.e., showed less of an aversion) than the other two groups. An ANOVA conducted on the data summarized in the figure, with group and trial as the variables, revealed a significant effect of group, F(2, 21) = 15.06, and of trial, F(1, 21) = 31.33, and a significant interaction between the variables, F(2, 21) = 4.28. An analysis of simple effects showed that there was a difference among the groups both on Trial 1, F(2, 42) = 11.13, and on Trial

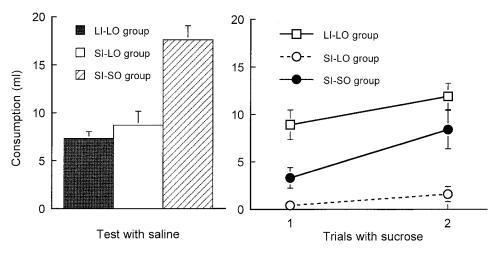


Figure 1. Experiment 1a: Group mean consumption scores for the tests with saline (given after rats in the LI-LO and SI-LO groups had drunk LiCl) and with sucrose (given after all animals had experienced sucrose followed by an injection of LiCl). Rats in the LI-LO group had received three injections of LiCl in the first stage of training. Vertical bars represent the standard error of the mean. L = lithium; S = saline; I = injected; O = oral administration; LiCl = lithium chloride.

2, F(2, 42) = 16.17. Tukey's test showed that on Trial 1 the LI-LO group differed from each of the other two groups, which did not differ significantly from each other; on Trial 2 the LI-LO group did not differ significantly from the SI-SO group, but both differed from the SI-LO group.

These results constitute a demonstration of the US-preexposure effect in that subjects that had been given preexposure to LiCl (the LI-LO group) showed less of an aversion than the control groups that had not been given such preexposure. The effect was particularly marked (being significant on both test trials) when the comparison was made with the SI-LO control condition. It remains to explain, therefore, why the aversion should have been more marked in the SI-LO group than in the SI-SO group. These two groups differed only in that the former had previously drank the LiCl solution rather than saline. One possibility, therefore, is that the experience of nausea induced by drinking LiCl might have sensitized the animals in the SI-LO group making them more susceptible to the effects of the subsequent LiCl injection. An alternative is that the test performance of the SI-LO group may reflect the fact that these animals had previously acquired an aversion to saline. To the extent that there is generalization from saline to sucrose, the aversion formed as a result of drinking lithium might contribute to performance on the final test with sucrose and help keep levels of consumption low.

The main finding of this experiment, however, is that the overall pattern of results is consistent with the proposal that the USpreexposure effect seen here is solely a consequence of blocking by injection-related cues. Animals given a series of injections of LiCl during preexposure showed retarded acquisition of a flavor aversion when the US was LiCl administered by injection. But the aversion established in these same animals by drinking LiCl (and thus in the absence of injection cues) was just as strong as that shown by animals that had not received preexposure. There was no indication that either blocking by context cues or habituation to the effects of lithium contributed to the US-preexposure effect in this situation. If the preexposure phase had established a contextnausea association capable of blocking acquisition in the final phase of training, then it might be expected, because the same context was used throughout, that this association would also have been capable of blocking the aversion produced by drinking lithium. No such effect was obtained. Similarly, habituation to the effects of lithium might be expected to retard acquisition whether the US is drunk or is administered as an injection. The fact the UR evoked by drinking lithium was not attenuated by preexposure adds weight to the conclusion that the US-preexposure regime used in this experiment does not produce any marked habituation effect.

Experiment 1b. On the first conditioning session, all animals drank Flavor A readily. The group mean consumption scores were 4.0 ml for the LI-LO group, 3.9 ml for the SI-LO group, and 3.6 ml for the SI-SO group. These scores did not differ significantly, F(2, 21) = 1.20. The groups did differ, however, in the amount they consumed of the solution that was made available after Flavor A, F(2, 21) = 17.90. This was entirely a consequence of the fact that the group given NaCl drank more than those given LiCl, which did not themselves differ. The group mean scores were 3.3 ml for the SI-SO group (given NaCl) and 2.1 ml for both of the other two groups. The reason for this difference among the groups is not clear (no such difference was seen in Experiment 1a).

The results of CR Test 1 (with Flavor A) are shown in the left-hand panel of Figure 2. Consumption of Flavor A was low in the LO groups, compared with the level of consumption shown by

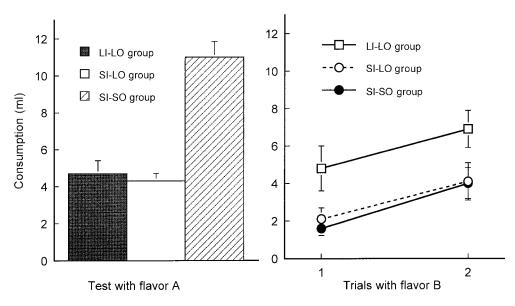


Figure 2. Experiment 1b: Group mean consumption scores for the tests with Flavor A (given after rats in the LI-LO and SI-LO groups had experienced Flavor A prior to drinking LiCl) and with Flavor B (given after all animals had experienced Flavor B followed by an injection of LiCl). Flavors A and B were saccharin and vinegar (counterbalanced). Rats in the LI-LO group had received three injections of LiCl in the first stage of training. Vertical bars represent the standard error of the mean. L = lithium; S = saline; I = injected; O = oral administration; LiCl = lithium chloride.

the SI-SO group. An ANOVA showed there to be a significant difference among the groups, F(2, 21) = 29.94. Pairwise comparisons by Tukey's test showed that the SI-SO group differed from each of the other groups, which did not themselves differ reliably. We conclude that drinking Flavor A after drinking LiCl established an aversion to that flavor and that the magnitude of this aversion was quite unaffected by the prior exposure to injections of LiCl given to the LI-LO group.

On the second conditioning trial, all but one of the animals drank Flavor B readily. The exception (an animal in the LI-LO group) was excluded from further consideration. The mean scores for the remaining animals were 9.3 ml for the LI-LO group, 9.1 ml for the SI-LO group, and 8.4 ml for the SI-SO group. These scores did not differ reliably, F(2, 20) = 1.40. The results of the test trials with Flavor B are shown on the right of Figure 2. The amount consumed increased from Trial 1 to Trial 2, but on both trials consumption was low in the control groups and was markedly higher in the LI-LO group. An ANOVA with group and trial as the variables showed there to be a significant effect of group, F(2,20) = 5.26. There was also a significant effect of trial, F(1, 20) =17.59. The interaction between the variables was not significant (F < 1). Pairwise analyses of the overall group means by Tukey's test showed that the LI-LO group differed from each of the other groups; there was no difference between the two control groups. The results of this experiment are entirely in accord with those of Experiment 1a. They show that the flavor aversion established by drinking a solution of LiCl is quite unaffected by prior experience of injections of LiCl. Such preexposure, however, produces a marked attenuation of the aversion produced when US is an injection of LiCl.

Experiment 2

Our interpretation of the results of Experiments 1 is that this version of the US-preexposure effect is a consequence of blocking by injection-related cues. During the preexposure phase, these cues acquire associative strength as signals for the aversive effects of LiCl. When these cues are present during a subsequent conditioning trial, they act to block the acquisition of the aversion to the flavor CS; when they are absent, the ingestion of LiCl is fully able to establish a conditioned flavor aversion. An implication of this interpretation is that it should be possible to block aversion learning in the latter case by the introduction, on the conditioning trial, of previously conditioned injection cues. The present experiment explored this prediction.

The design of the experiment is shown in the bottom panel of Table 1. As in Experiment 1b, the LI-LO group received injections of LiCl in preexposure and a conditioning phase in which they drank a novel flavored solution (saccharin in this experiment) immediately before drinking the LiCl solution. On the basis of our previous result, we anticipated that this training would establish an aversion to saccharin. The LI-SI/LO group received the same treatment, except that they also received an injection of saline just before being given access to LiCl on the conditioning session. If the preexposure procedure endows injection-related cues with associative strength as signals for the effects of LiCl, then their presence on this trial might allow them to block the acquisition of the aversion produced by drinking LiCl; that is, a US-preexposure effect might be expected in this group. The SI-SI/LO group also received the saline injection on the conditioning trial, but these animals had not been given previous experience of injections of LiCl (rather they received saline injections during preexposure). For these animals, the injection cues will not have acquired associative strength, blocking should not occur, and the aversion to saccharin should be acquired, just as in the LI-LO group.

Method

The subjects were 24 experimentally naive female Wistar rats with a mean weight of approximately 200 g at the start of the experiment. Housing and maintenance conditions were the same as those described for Experiment 1b.

During the preexposure phase, subjects in the LI groups were given three intraperitoneal injections of 4 ml of LiCl; subjects in the SI-SI/LO group were given injections of 4 ml of NaCl in this phase. On the conditioning day, all animals were first given access to 5 ml of saccharin solution for 5 min. This drinking tube was then removed and the subjects in the LI-SI/LO and SI-SI/LO groups were given injections of 4 ml of NaCl; subjects in the LI-SI/LO group were left undisturbed at this time. All were then given access to 4 ml of LiCl for 5 min. After a recovery day, all received 3 consecutive test days on each of which they were given free access to the saccharin solution for 30 min. Procedural details not specified here were the same as those described for Experiments 1a and 1b.

Results and Discussion

On the conditioning trial, the LI-LO group drank a mean of 3.9 ml of the saccharin solution, the LI-SI/LO group drank 3.6 ml, and the SI-SI/LO group drank 3.7 ml. These scores did not differ significantly (F < 1). Nor did the groups differ in the amount of LiCl they drank; the corresponding group mean scores were 2.2 ml, 2.1 ml, and 1.8 ml, respectively (F < 1).

The results for the test trials with saccharin are presented in Figure 3. All three groups drank increasing amounts over the course of the test, presumably reflecting the extinction of an aversion acquired to saccharin. But on all three trials (most markedly on the last) the LI-SI/LO group drank somewhat more than the other two groups. An ANOVA was conducted on the data summarized in the figure, with group and trial as the variables. This revealed significant effects both of trial, F(1, 21) = 182.00, and of group, F(2, 21) = 10.99; the interaction between the variables was not significant, F(2, 21) = 2.08. The source of the difference among the groups was assessed by conducting pairwise comparisons (using Tukey's test) on the overall scores. These showed that the LI-SI/LO group differed significantly from each of the other groups, which did not themselves differ.

The absence of a difference between the LI-LO and SI-SI/LO groups confirms the findings of Experiment 1. The size of the flavor aversion established by drinking LiCl was the same in animals that had never experienced the effects of LiCl before (the SI-SI/LO group) as in animals that had had previous experience of injections of LiCl (the LI-LO group); that is, there was no US-preexposure effect in this case. The new results are for the LI-SI/LO group. These animals were treated just like those in the LI-LO group, except that injection cues were presented on the trial on which they drank the LiCl solution. The LI-SI/LO group showed a lesser aversion than the other two groups; that is, they showed evidence of the US-preexposure effect. We conclude that the injection cues, which had been established as a signal for the

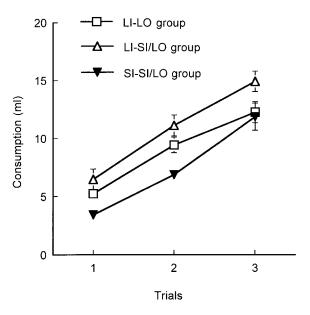


Figure 3. Experiment 3: Group mean consumption scores for the test with saccharin. All animals had previously received a conditioning trial in which they drank saccharin prior to drinking LiCl. Rats in the LI-SI/LO and SI-SI/LO groups received a saline injection on this trial. Rats in the LI-LO and LI-SI/LO groups had received three injections of LiCl in the first stage of training. Vertical bars represent the standard error of the mean. L = lithium; S = saline; I = injected; O = oral administration; LiCl = lithium chloride.

effects of LiCl during the preexposure phase, were capable of blocking the acquisition of the aversion to saccharin produced by drinking LiCl.

General Discussion

The US-preexposure effect demonstrated in the experiments reported here is not to be explained in terms of either habituation to the US or of blocking by contextual cues. Rats given three injections of LiCl showed retarded acquisition of a conditioned flavor aversion when the US was LiCl administered by injection, but when the US was administered by allowing the rats to drink a solution of LiCl, the aversion was acquired as normal. If preexposure has its effects by producing habituation to the effects of lithium, then a US-preexposure effect might be expected when the lithium is drunk as when it is injected. (Further evidence against an interpretation in terms of habituation comes from the demonstration, in Experiment 1a, that the UR elicited by drinking lithium was not affected by prior experience of injections of LiCl.) Again, if the US-preexposure effect depends on the acquisition of associative strength by environmental contextual cues, then the effect might be expected to occur whether the LiCl US is injected or drunk, as the same contextual cues were present during preexposure and both conditioning procedures.

The hypothesis that the US-preexposure effect depends on blocking by injection-related cues can readily explain these results. During preexposure, these cues are likely to acquire associative strength as signals for the effects of LiCl; as they are present when the US is injected, they will be able to block acquisition by the flavor CS; but as they are absent when the LiCl is drunk, no blocking should occur. The results of Experiment 2 confirmed this analysis by showing that the aversion established by drinking lithium could be attenuated if cues that had previously been associated with the injection of LiCl were presented at the same time as the lithium solution was drunk.

Although the effects reported here appear to be explicable solely in terms of blocking by injection cues, it remains possible that in other training situations other mechanisms contribute to effects produced by preexposure to lithium. Latent inhibition may restrict the acquisition of associative strength by the contextual cues that define an animal's home cage, but there is good evidence that, when injections of LiCl are given in a novel context, environmental contextual cues can acquire associative strength as signals for this US (see, e.g., Rodriguez, Lopez, Symonds, & Hall, 2000; Symonds & Hall, 1997). It follows that such environmental cues might be able to block acquisition by a flavor CS, and an attenuated CR to the flavor should be observable, particularly if the test is given in the absence of the contextual cues responsible for the blocking effect. Evidence consistent with this possibility comes from experiments by Willner (1978), Batson and Best (1979), Domjan and Best (1980), and Dacanay and Riley (1982). All of these experiments included a condition in which rats were given injections of LiCl in a novel context, followed by flavor-aversion conditioning in that same context. When tested in the home cage, these rats showed only a weak aversion, weaker than that shown by rats that had received preexposure in the novel context but conditioning in the home cage. The difference between these two groups is what would be expected if the novel contextual cues had acquired strength during preexposure and thus the ability to block acquisition for the animals given conditioning in the presence of these cues. For both groups, blocking by injection cues would occur, but in the group preexposed and conditioned in the novel context, blocking by contextual cues could also contribute to the US-preexposure effect.

The contextual effects reported in the experiments just described do not challenge the conclusion (that follows from the new results reported here) that blocking by contextual (cage-related) cues plays no part in the US-preexposure effect obtained when all of the procedures are carried out in the home cage. But the experiment by Domjan and Best (1980) included a further comparison that produced results that seem to call this conclusion into question. They demonstrated the US-preexposure effect in animals given preexposure, conditioning, and the test in the home cage, but showed that this effect was attenuated in rats that were treated similarly apart from being transferred to a novel context for conditioning. If the acquisition of strength by home-cage cues plays no part in animals given home-cage preexposure, then there is no reason to expect that omitting them during conditioning would attenuate the effect of preexposure. Perhaps we must acknowledge, therefore, that in some circumstances it may be possible even for home-cage cues to become associated with the effects of a lithium injection. It should be noted, however, that Domjan and Best included a further pair of groups that were not given preexposure but simply received conditioning either in the home cage or in the novel context. The final test showed that those conditioned in the context had a stronger aversion than those conditioned in the home cage (the same pattern as was shown by the groups given US preexposure). The source of this difference is unclear, but its presence in

both the nonpreexposed and preexposed groups suggests that the effect seen in the latter is unlikely to be a consequence of processes relevant to the usual US-preexposure effect.

If the US-preexposure effect obtained in flavor-aversion conditioning with LiCl is to be attributed to blocking (largely by injection cues, but also, possibly, in some circumstances, by other contextual cues), is the same true of aversions established by other substances? It has often been supposed (see, e.g., Riley & Simpson, 2001) that the effect produced by preexposure to substances such as morphine, amphetamine, and ethanol (which are normally effective, in appropriate doses, as USs in flavor-aversion learning) is a consequence of the development of pharmacological tolerance; but because these substances are usually administered by injection, it is equally possible that the effects of preexposure to them are mediated by blocking by injection-related cues. Certainly it is well established for the case of morphine that such cues do acquire strength and can modify the nature of the UR (e.g., Siegel, Hinson, & Krank, 1978; but see also Dacanay & Riley, 1982); for amphetamine, there is direct evidence that procedures designed to reduce the associative strength of injection cues lead to a loss of the US-preexposure effect (Cappell & Poulos, 1979; Poulos & Cappell, 1979). For ethanol, however, there is evidence from experiments that manipulate the route of administration (and thus constitute a parallel to those reported here for LiCl) that points to a different conclusion. Marfaing-Jallat and Le Magnen (1979) maintained rats on a diet containing ethanol for 15 days prior to conditioning in which consumption of saccharin was followed by an intraperitoneal injection of ethanol. These rats acquired a saccharin aversion less readily that control subjects that had not received preexposure (see also Berman & Cannon, 1974). Clearly this outcome cannot be the result of blocking by injection cues (these were not present during preexposure) and has been taken to imply that this example of the US-preexposure effect is a result of the development of pharmacological tolerance (although it should be acknowledged that blocking by other contextual cues still remains a possibility).

Finally, it is appropriate to mention experimental studies of "cross tolerance"-of the effects of preexposure to one US on the effectiveness of a different US as a reinforcer in flavor-aversion learning-as in several of these studies the different USs are administered by different routes, thus allowing an assessment of the role played by cues associated with US administration. For example, Hunt and Rabin (1988; see also Rabin, Hunt, & Lee, 1989) gave rats exposure to ethanol administered by gastric intubation prior to conditioning in which consumption of saccharin was followed by irradiation. The attenuated aversion found with this procedure has been taken to indicate that the development of tolerance to one nausea-inducing event will transfer to another. It should be noted, however, that both intubation and irradiation involve subjecting the animal to handling and restraint, leaving open the possibility that the US-preexposure effect obtained with these procedures is dependent on blocking by the, presumably salient, cues that these procedures hold in common. One study that evades this ambiguity is that reported by Opitz, Mothes, and Clausing (1997) on cross tolerance between ethanol and LiCl. In this study, the conditioning phase involved oral intubation of LiCl given after the subjects (mice) had consumed saccharin. Preexposure to ethanol involved no handling cues, as it was arranged by allowing mothers access to ethanol while they were pregnant with

the pups that were to be the subjects in the conditioning phase of the experiment. Under these circumstances, it is difficult to see how the attenuation of aversion learning ultimately observed could be a result of any form of conditioning to contextual cues present during both the preexposure and aversion learning phases of the experiment.

We have discussed three possible sources of the USpreexposure effect in flavor-aversion learning-habituation (or the development of tolerance) to the US, blocking by environmental contextual cues present during preexposure and conditioning, and blocking by injection-related cues present during preexposure and conditioning. Our final discussion has acknowledged that blocking by contextual cues may sometimes contribute to the effect produced with LiCl as the US. It has also described evidence to suggest that at least for some substances (such as ethanol) the effect may derive, at least in part, from the development of tolerance. Future research might be directed toward investigating the factors that determine the relative strengths of these various processes and the ways in which they might interact. But we should conclude by restating the major implication of the new results reported here: When US preexposure consists of injections of LiCl given in the home cage, there is no evidence that either habituation or conditioning to environmental contextual cues plays any role in the US-preexposure effect that results. Rather the effect obtained in these circumstances is entirely to be explained in terms of blocking by injection-related cues.

References

- Batson, J. D. (1983). Effects of repeated lithium injections on temperature, activity, and flavor conditioning in rats. *Animal Learning & Behavior*, 11, 199–204.
- Batson, J. D., & Best, P. J. (1979). Drug-preexposure effects in flavoraversion learning: Associative interference by conditioned environmental stimuli. *Journal of Experimental Psychology: Animal Behavior Processes*, 5, 273–283.
- Berman, R. F., & Cannon, D. S. (1974). The effect of prior ethanol experience on ethanol-induced saccharin aversions. *Physiology & Behavior*, 12, 1041–1044.
- Braveman, N. S. (1978). The role of handling cues in the treatment preexposure effect in taste aversion learning. *Bulletin of the Psychonomic Society*, 12, 74–76.
- Braveman, N. S., & Jarvis, P. S. (1978). Independence of neophobia and taste aversion learning. *Animal Learning & Behavior*, 6, 406–412.
- Brugada, I., & Aguado, L. (2000). El efecto de preexposición al EI en la aversión gustativa condicionada: Papel relativo del contexto y de las claves de inyección [The effect of preexposure to the US in flavoraversion conditioning: The role of context and injection cues]. *Psicológica*, 21, 23–37.
- Brugada, I., González, F., & Cándido, A. (2003a). Repeated administration of LiCl produces an unconditioned stimulus preexposure effect in backward excitatory CTA but not habituation of the unconditioned increment in neophobia. *Behavioural Processes*, 60, 227–233.
- Brugada, I., González, F., & Cándido, A. (2003b). The role of injection cues in the associative control of the US preexposure effect in flavour aversion learning. *Quarterly Journal of Experimental Psychology: Comparative and Physiological Psychology*, 56B, 241–252.
- Cappell, H., & Poulos, C. X. (1979). Associative factors in drug pretreatment effects on gustatory conditioning: Cross-drug effects. *Psychophar*macology, 64, 209–213.
- Dacanay, R. J., & Riley, A. L. (1982). The UCS preexposure effect in taste

aversion learning: Tolerance and blocking are drug specific. Animal Learning & Behavior, 10, 91–96.

- Domjan, M. (1977). Attenuation and enhancement of neophobia for edible substances. In L. M. Barker, M. R. Best, & M. Domjan (Eds.), *Learning* mechanisms in food selection (pp. 151–179). Waco, TX: Baylor University Press.
- Domjan, M., & Best, M. R. (1980). Interference with ingestional learning produced by preexposure to the unconditioned stimulus: Associative and nonassociative aspects. *Learning and Motivation*, 11, 522–537.
- Hunt, W. A., & Rabin, B. M. (1988). Attenuation of a radiation-induced conditioned taste aversion after the development of ethanol tolerance. *Life Sciences*, 43, 59–66.
- Kamin, L. J. (1969). Predictability, surprise, attention, and conditioning. In B. A. Campbell & R. M. Church (Eds.), *Punishment and aversive behavior* (pp. 279–296). New York: Appleton-Century-Crofts.
- Loy, I., & Hall, G. (2002). Taste aversion after ingestion of lithium chloride: An associative analysis. *Quarterly Journal of Experimental Psychology: Comparative and Physiological Psychology*, 55B, 365–380.
- Marfaing-Jallat, P., & Le Magnen, J. (1979). Ethanol-induced taste aversion in ethanol-dependent and normal rats. *Behavioral and Neural Biology*, 26, 106–114.
- Opitz, B., Mothes, H. K., & Clausing, P. (1997). Effects of prenatal ethanol exposure and early experience on radial maze performance and conditioned taste aversion in mice. *Neurotoxicology and Teratology*, 19, 185–190.
- Poulos, C. X., & Cappell, H. (1979). An associative analysis of pretreatment effects in gustatory conditioning by amphetamine. *Psychopharmacology*, 64, 201–206.
- Rabin, B. M., Hunt, W. A., & Lee, J. (1989). Attenuation and crossattenuation in taste aversion learning in the rat: Studies with ionizing

radiation, lithium chloride and ethanol. *Pharmacology, Biochemistry & Behavior, 31,* 909–918.

- Randich, A., & LoLordo, V. M. (1979). Associative and nonassociative theories of the UCS preexposure phenomenon: Implications for Pavlovian conditioning. *Psychological Bulletin*, 86, 523–548.
- Riley, A. L., & Simpson, G. R. (2001). The attenuating effects of drug preexposure on taste aversion conditioning: Generality, experimental parameters, underlying mechanisms, and implications for drug use and abuse. In R. R. Mowrer & S. B. Klein (Eds.), *Handbook of contemporary learning theories* (pp. 505–559). Mahwah, NJ: Erlbaum.
- Rodriguez, M., Lopez, M., Symonds, M., & Hall, G. (2000). Lithiuminduced context aversion in rats as a model of anticipatory nausea in humans. *Physiology & Behavior*, 71, 571–579.
- Rudy, J. W., Iwens, J., & Best, P. J. (1977). Pairing novel exteroceptive cues and illness reduces illness-induced taste aversions. *Journal of Experimental Psychology: Animal Behavior Processes*, 3, 14–25.
- Siegel, S., Hinson, R. E., & Krank, M. D. (1978). The role of predrug signals in morphine analgesic tolerance: Support for a Pavlovian conditioning model of tolerance. *Journal of Experimental Psychology: Animal Behavior Processes*, 4, 188–196.
- Symonds, M., & Hall, G. (1997). Contextual conditioning with lithiuminduced nausea as the US: Evidence from a blocking procedure. *Learn*ing and Motivation, 28, 200–215.
- Willner, J. A. (1978). Blocking of a taste aversion by prior pairings of exteroceptive stimuli with illness. *Learning and Motivation*, 9, 125–140.

Received June 3, 2003

Revision received August 21, 2003

Accepted September 11, 2003

1. Publication This	2. Publication Number	3. Plans Date
Journal of Experimental Psychology:		1
Animal Behavior Processes	0 6 6 - 5 5 0	October 2003
4. Iagua Frequêncy	5. Number of Issues Published Annually	6. Annual Subscription Piece Mar \$41 DidV \$8
Quarterly	4	Inst \$196
7. Complete Maling Address of Known Office of Publication (Not primer)	(Street, oily, county, state, and ZIP+4)	Contact Person
		Barbara Sprutl1
750 First Street, N.E., Washington D	C. 20002-4242	202-336-5578
8. Comptete Making Address of Headquarters or General Business Office		
750 First Street, N.E., Washington,		
9. Full Names and Complete Mailing Addresses of Publisher, Editor, and	Wanaging Editor (Do not leave blank)	
American Psychological Association		
750 First Street, N.E.		
Washington, D.C. 20002-4242		
diar (Name and complete mailing address)		
Mark E. Bouton, PhD, Department of Pr University of Vermont	Actionolity	
Burlington, VT 05405		
Manalong Editor (Name and complete malling address)		
Susan Knapp		
American Psychological Association		
750 First Street N.F. Washington	.C. 20002-4242	
II. Owner (Do not leave blank, if the publication is owned by a corporation nennes and addresses of all soloholdres owning or hobby?) Janoani nennes and addresses of the individual owners, if owned by a partners	b) give the nerve and address of the corporation or more of the total amount of plock. If not once hip or other unincorporated first, give its name is	immediately followed by the of by a conposition, give the ind addinate as well as those of
 Ommer (Do not have black, if the publication is more by a coopcould and the second second second second second second second and addresses of the bothstar owners, if owned by a pattern second individual owner. If the publication is publiched by a nonprofil or Publication. 	, give the home and address of the opportunity is more of the total amount of stock. If not once hip or other unitoorporated frm, give its name a substitut, give its name and address.) Complete Mailing Address	immediately followed by the of by a corporation, give the und actimuse as well as those of
Auf Hame		immediate) followed by too of by a constant, give the ind address as well as those of
	Complete Malling Address	
Auf Hame	Zomplets Mailing Address 750 First Street, N.E.	
Auf Hame	Zomplets Mailing Address 750 First Street, N.E.	
Auf Hame	Zomplets Mailing Address 750 First Street, N.E.	
Auf Hame	Zomplets Mailing Address 750 First Street, N.E.	
Adment American Psychological Association	Complete Maining Address 250 First Street, N.E. Washington, D.C. 20002-4	
Auf Hame	Comptem Unity Address 750 First Street, K.E. Washington, D.C. 20002-4	
Ad Here American Psychological Association	Complete Winking Address 750 First Street, N.E. Washington, D.C. 20002-4	
All Stere Alteritan Psychological Association Scott Bododes, Molayawa, ectorer deuter (Issan Chelle Deuter I Frederin Inne absociation)	Comptem Unity Address 750 First Street, K.E. Washington, D.C. 20002-4	
A filme American Psychological Association American Psychological Association Score Sociations Mongane and Over Seath (Mongane Other Seath) Annual Score (Seath (Mongane Other Seath)	Comptem Unity Address 750 First Street, K.E. Washington, D.C. 20002-4	
A filme American Psychological Association American Psychological Association Score Sociations Mongane and Over Seath (Mongane Other Seath) Annual Score (Seath (Mongane Other Seath)	Comptem Unity Address 750 First Street, K.E. Washington, D.C. 20002-4	
A filme American Psychological Association American Psychological Association Score Sociations Mongane and Over Seath (Mongane Other Seath) Annual Score (Seath (Mongane Other Seath)	Comptem Unity Address 750 First Street, K.E. Washington, D.C. 20002-4	
A filme American Psychological Association American Psychological Association Score Sociations Mongane and Over Seath (Mongane Other Seath) Annual Score (Seath (Mongane Other Seath)	Comptem Unity Address 750 First Street, K.E. Washington, D.C. 20002-4	
A filme American Psychological Association American Psychological Association Score Sociations Mongane and Over Seath (Mongane Other Seath) Annual Score (Seath (Mongane Other Seath)	Comptem Unity Address 750 First Street, K.E. Washington, D.C. 20002-4	
A filme American Psychological Association American Psychological Association Score Sociations Mongane and Over Seath (Mongane Other Seath) Annual Score (Seath (Mongane Other Seath)	Comptem Unity Address 750 First Street, K.E. Washington, D.C. 20002-4	
Alf Here American Psychological Association Merrican Psychological Association Score Bondowies Montagens and Once Search (School Comp Department) (School School Comp Department) Department (School School S	Gogen Ustra JAAnn 750 First Street, K.C. Vashington, D.C. 20002-4 Vashington, D.C. 20002-4 Vashi	
A film: American Psychological Association merican Psychological Association possibility for the second second second second second possibility for a second second second second second second possibility for a second seco	Googha Dilling Johann 750 First Street, M.C. Washington, D.C. 20002-4 Washington, D.C. 20002-4 Dilling Googha Milly Johann Compto Milly Johann	
Alf Here American Psychological Association Merrican Psychological Association Score Bondowies Montagens and Once Search (School Comp Department) (School School Comp Department) Department (School School S	Goupen Using Johann 1750 First Street, M.C. Washington, D.C. 20002-4 Washington, D.C. 20002-4 Street, Street, M.C. Somoto Billing Advances Street, Street, Str	

18 Publicity: Animal Behavior Processes			July 2003		
16.	Extent and Neture of Circulation		Average No. Copies Each issue During Preceding 12 Months	No. Copies of Single Issue Published Hearest to Filles D	
e. Totel Nur	nber	of Copies (Net press run)	2295	1907	
b. Paid and/o	m	PaidRequeted Cuttide-County Mail Butsorptions Stated on Form 3541, Globale advertiser's proof and evolutings oncluse?	274	256	
	(2)	Paid In-County Subscriptions Stated on Form 3541 Available advertiser's proof and explanate copies)	1152	1122	
Requested Circulation	(3)	Sales Through Dealers and Cerriers, Street Vendors, Counter Sales, and Other Non-USPS Paid Distribution	1.32	6466	
	60	Other Classee Mailed Through the USPS			
Real Paid and/or Requested Circuitsion Som of 180. (1). (2).(3).arid (4)			1426	1378	
^d Tree Distribution	(n)	Outside-County as Stated on Form 3541			
(Samples, compliment	(2)	In-County as Stated on Form 8541	71	71.	
ery, end other tree)	(5)	Other Classes Malled Through the USPS			
· Free Distrib		Outside the Matimmers)			
Total Pres Disinfrution (Sum of 15cl, and 15k.)			71	71	
Rotal Claimburion (Sum of 15c. and 150)			1497	1449	
Copies not Distributed			798	458	
Total (Burn of 189, and h.)			2295	1907	
Parcent Pald and/or Requested Orosiation (15c, shifted by 15c, times 100)			95.4	95.1	
8. Publication	of Sta	ntement of Ownership putted, Will be printed in the <u>January</u> 2004	have of this outplication	D Publication not received.	
7. Bonstute a	nd TB	So of Editor, Publisher, Business Manager of Demer Migouroto, Sr. Circular, Publis		Date 15/9/03	
certify that all is who omits m including of if p	atoria	nation luminities on this form is true and complete. I underst J or information requested on the form may be subject to ortiget.	and that anyone who furnishes lake or minal eacolone (including fixes and imp	misisating information on the form misorment and/or chill esholione	
nstructio	ns 1	lo Publishers			
	Complete and the one copy of this form with your postmaster annualty on or before October 1. Keep a copy of the completed form for your records.				
who:	In cases where the stockholder or security holder is a treates, include in Barre 70 and 11 the name of the person or corporation to when the trustee is acting. Also holde the names and addresses of hold/dalls who are stockholder who own or hold paramet or more of the totic smouth of controls, modigages, or other accurities on the publiciting comparison. In them, sheek the				

- box. Use blank shorts if more space is required.
 Be sure to furnish all cloudation information called for in item 15. Free circulation must be shown in items 156, e, and i.
- Bern 15h., Copies not Distributed, must include (1) newsstand copies originally stated on Form 3841, and instumed to the publisher (2) estimated returns from news agents, and (3), copies for office use, lotiovers, spolled, and all other copies not distributed.
- 5. If the publication had Periodicals authorization as a general or requester publication, this Statement of Ownership, and Crousian must be publication; it must be printed in any issue in October or, if the publication is not publicated it the first issue printed after October.
- In item 16, Indicate the date of the issue in which the Statement of Ownership will be published

Pailurs to file or publish a statement of emperable may lead to suspaneton of Perfodicula authorization.
P0 Form \$523, October 1000 (Revent)